
ST.FIDELIS

KHEDA KHUS KHAR ALIGARH

Holiday Homework Class- NURSERY



Sweet as a berry, Summer is merry
Cool fruits and lemonade
A memory that will never fade
Vacations are always FUN
Remember not to go out in the sun!

Hi	Dear				
8 311	Burg State State &				

八六大

*

Summers are here in all its glory. And if summers are here holidays can't be too far behind. It's time to enjoy your vacations with family and friends. It is also time to learn new things from your surroundings and experiences. Explore new places, listen to stories, try new skills, draw and colour, play both indoor and outdoor games and keep yourself fit. We wish you an enjoyable and tun packed summer break from

We will meet again after the vacation on : to bring along your Holiday Activity Folder.

Remember

Happy Holidays!

- Good Habits and Good Manners

Good Habits and Good Manners are lifelong assets and Manners must be practiced until they become a habit.

MANNERS:

At home:

- Help to keep the house clean especially the areas you use. Keep the toys, books or crafts after use at proper place.
- * Honesty is the best policy. Tell the truth at all times.
- Be polite.
- Share the T.V. time. Do not sit too close while watching T. V.
- * Be loving with your friends, brothers & sisters.
- & Be responsible.

At the Dining table:

- * Take small helping and refill, clean your plate up.
- * Take small bites; eat neatly, slowly with your mouth closed.

In the park:

- * Littering makes the park untidy.
- Destroying the plants or plucking the flowers will spoil the beauty.
- * Wait for your turn on swing & slides.

> Hygiene:


- * Brush your teeth twice a day.
- * Trim your nails weekly.

ENGLISH WORKSHEET

NAME: DATE:

1. Trace the Letters


www.superbabyonline.com




Name ____ Spring Line Tracing Directions: Trace the lines to help the butterfly reach the flower. Active little kids.com

BIG & SMALL

Color Big object with red and Small with blue.




















Colour the picture by given colour code below.





Colour the picture by given colour code below.



Nursery

Holiday Home work

Hindi

- अक्षर ज्ञान पृष्ठ संख्या 17, 18, 19, 21, 23, 25, 27
- > कविता आलू कचालू, लकड़ी की काठी
- > मौखिक अ से अः तक याद करें
- कविता माँ, बारिश, सफाई, कोयल

Mathematics

- ➤ Learn counting 1 to 20
- Written work page no. 19,20, 21, 22, 23, 30, 31, 34, 36, 38, 39, 40
- Learn Shapes

English

- > Recognition and naming of letters A to Z.
- Written: Page 18, 19, 26, 27, 33, 35,37, 40, 41
- Learn Phonic Sound: A to Z
- > Rhymes
- Good habits
- ➤ This is Me
- Baa Baa Black Sheep
- > Thank you

G. K.

Page No. 9, 16, 20, 22, 24, 26

Learn Body Parts names

Learn 5 Vegetables names

Learn 5 Fruits names

Conversation Building:

Q. What is your name?

A-

Q. How many members are in your family?

A-

- Q. What is your class teacher's name?
- A- Ms. Kalpana Awasthi.
- Q. How old are you?

A-

Q. In which class do you study?

A-

Scrap Book Activity:

Make a card for your father.

Creat a DIY Summer Memory Book.